

**Operating Weight** 



LET'S MAKE CONSTRUCTION EASIER

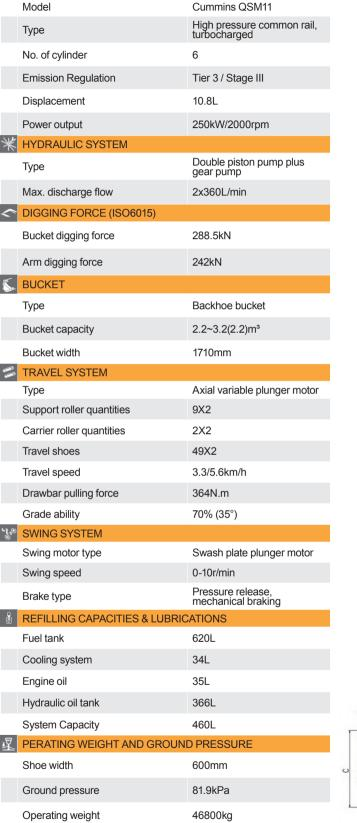
SHANTU

46800 kg

SHANTUI CONSTRUCTION MACHINERY CO., LTD. ADDRESS: No. 58, G327 Highway Jining City, Shandong, CHINA TEL: +86-537-2909369 FAX: +86-537-2311219 EMAIL: trade@shantui.com WEB: www.shantui.com



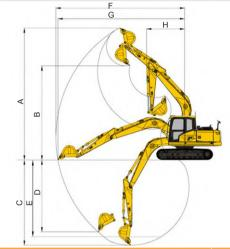
## SE470LC TECHNICAL PARAMETERS EXCAVATOR SERIES



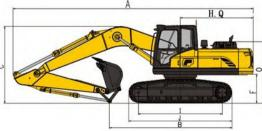
SCC	PE OF WORK (mm) (Be	oom: 7060 mm	Ar	m: 3380 mm)
А	Max. digging height			10785
В	Max. dumping height			7600
С	Max. digging depth			7815
D	Max. vertical digging dept	h		6295
Е	Max. Depth cut for 2500m	m Level Bottom		7665
F	Max. digging distance			12040
G	Max. digging radius at gro	und level		11830
Н	Min. swing radius of work	equipment		4840

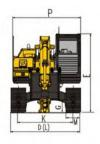
-

S



4	DIM	ENSIONS (mm)	
	А	Overall length	12110
	В	Ground contact length (Transportation)	6660
	С	Overall height(to top of boom)	3745
	D	Overall width	3360
	Е	Overall height(to top of cab)	3330
	F	Counter weight ground clearance	1395
	G	Ground clearance	590
	Н	Tail swing radius	3720
	I	Tread	4290
	J	Track length	5315
	Κ	Track gauge	2760
	L	Track width	3360
	Μ	Shoe width	600
	0	Bonnet height	2965
	Ρ	Revolving frame width	3190
	Q	Distance from swivel center to tail	3675





## ► YouTube

\* THE SPECIFICATIONS ARE SUBJECT TO CHANGE WITHOUT NOTICE. THE PICTURES MAY INCLUDE OPTIONS. THE ACTU AL COLOR & APPEARANCE OF THE PRODUCT MAY DIFFER FROM WHAT IS SHOWN.

